

MONTHLY MEMBERSHIP PROGRESS REPORT

District 13 OH3

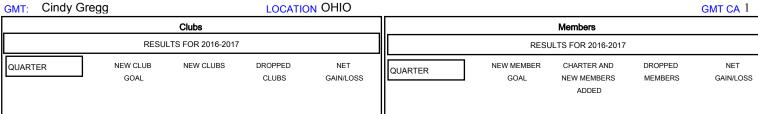
Results as of: 12/31/2016

-17

4

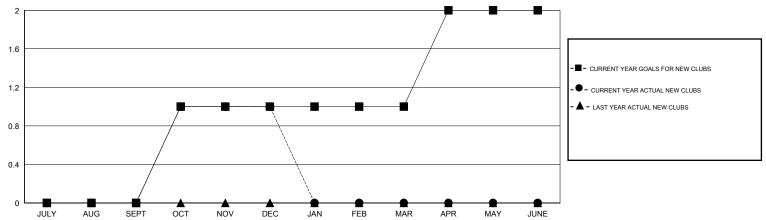
0

0

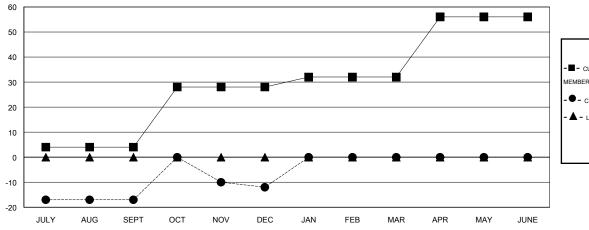


0 0 0 0 4 21 38 JULY/AUG/SEPT JULY/AUG/SEPT 0 24 71 67 1 OCT/NOV/DEC OCT/NOV/DEC 0 0 0 0 0 0 4 JAN/FEB/MAR JAN/FEB/MAR 0 0 0 24 0 0 1 APR/MAY/JUNE APR/MAY/JUNE

GOALS AND ACTUAL NEW CLUBS CUMULATIVE



GOALS AND ACTUAL MEMBERS CUMULATIVE



-=-	CURRENT YEAR GOALS FOR NEW
мемв	ERS

 CURRENT YEAR ACTUAL MEMBERS - LAST YEAR ACTUAL MEMBERS

DROPPED CLUBS: 0	
DROPPED MEMBERS	
DECEASED	10
CLUB CANCELLED	0
OTHER	93
TOTAL	103

22 CLUBS OF 63 ADDED 1 OR MORE NEW MEMBERS	GENDER DISTRIBL MALE FEMALE	1,164 (67.60%) 558 (32.40%)	
CLICK HERE FOR HEALTH ASSESSMENT DATA	FAMILY UNIT MEMBERS HEAD OF HOUSEHOLD		305 148

NON-HEAD OF HOUSEHOLD

157